ıype: _			
Project:			

ILLUMINA®













BS101LED ECO

The ILLUMINA® BS101LED ECO is an economical, corrosion, flame and vandal resistant wet location luminaire.

HOUSING: 100% UV stabilized polycarbonate, liquid silicone perimeter gasket with memory retention.

DIFFUSER: The frosted UV stabilized polycarbonate diffuser eliminates glare and provides even light distribution.

LUMENS: LO: 4744 - 5041 lm HO: 7594 - 7919 lm

OPERATING TEMP: HT (AC Only) -40°F to 104°F (-20°C to 40°C) SA (AC & Emergency) 32°F to 104°F (0°C to 40°C)

MODEL LENGTH OPERATION OUTPUT COLOR TEMP INPUT MOUNTING

POWER FACTOR: > 0.95

TOTAL HARMONICS DISTORTION (THD): < 20%

WEIGHT: 9 lbs / 4.08 kg



APPLICATION: The ILLUMINA® BS101LED ECO provides ideal illumination for canopies, warehouses, schools, breezeways and service corridors. It can be installed both indoor & outdoor.

OPTIONS

ORDERING INFORMATION

BS101LED ECO	4 (ft)	HT (AC only)	L0 ²	WT30 (3000K)	120-277V	blank (surface mount	FA ⁴ (fully assembled)	NOD ⁶ (integrated node)	
		SA1 (AC & EM)	H0	WT35 (3500K)	347-480V	standard)	FP (fuse protection - 3A)	SP (surge protection - 10KA)	
				WT40 (4000K)		JM ³ (junction mount)	$OS^{5,6}$ (internal occ sensor)	SS (stainless steel clips)	
				WT50 (5000K)				TPS (tamper proof screws)	
	CONTROLS & ACCESSORIES								
1PKxWBS147,8 (sing	gle pendant kit	, white, x=length)		EMDCB ⁶ (wirel	ess motion & I	ux sensor)	RLY ⁶ (Beghelli lighting co	ntrol module relay)	
1SPKxWBS14 ^{7,8} (swivel single pendant kit, white, x=length)			ngth)	HHRFSIR ⁹ (handheld remote for FSP221)			SW1 ⁶ (single BT rocker wall switch)		
2PKxW ^{7,8} (double stem pendant mount kit, white)				MLM1 ⁶ (wireless motion and lux sensor)			TPB (tamper proof driver bit)		
2SPKxW ^{7,8} (swivel double stem pendant kit)			PM (pivot mou	PM (pivot mount)			TM22BS14 ⁸ (22" trunnion mount bracket)		
2ACx8 (aircraft cable, x=length)			QMBWBS1410) (quick mount	bracket)				
2CH488 (48" chain h	nang kit, field c	uttable)							

NOTE 1: Emergency pack 120-277V; 10W/1440 Im NOTE 2: No DLC for LO.

NOTE 3: JM direct j-box mount maintains fixture's IP66 rating

NOTE 4: Includes latches, grommets, etc. installed at the factory for quick installation

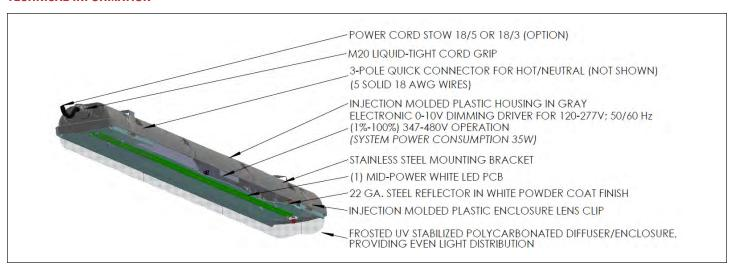
NOTE 5: OS is std Beghelli sensor (Magnum OSM1, CRMB9, OSFSP221, SBOR and other sensors also available)

NOTE 6: Beghelli offers wireless and powerless control solutions, contact factory for more details NOTE 7: Standard pendant lengths "x" = 12 (12"), 24 (24") and 48 (48")

NOTE 8: Consult factory for non-standard lengths

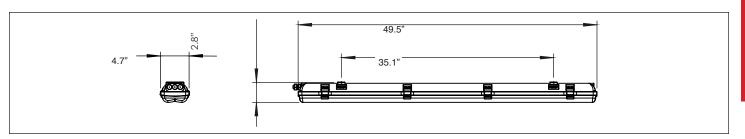
NOTE 9: Handheld remote to adjust FSP221 occ sensor NOTE 10: Quick Mount bracket requires JM mount; FA option recommended for maximum labor

TECHNICAL INFORMATION

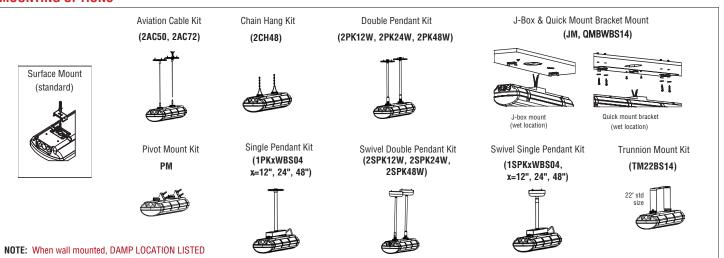




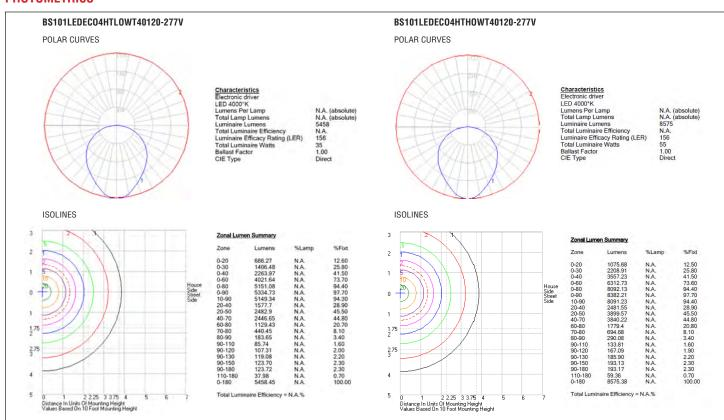
DIMENSIONS



MOUNTING OPTIONS



PHOTOMETRICS



ENERGY CHART

MODEL	LENGTH	EFFICACY	CONSUMPTION Wattage	LUMEN OUTPUT	CRI	L70 (HRS) Tested	L70 (HRS) Projected
BS101LED-ECO-4HT-LO-WT30-120-277V	4 ft	136 lm/W	35	4744	>80	>60,000	>100,000
BS101LED-EC0-4HT-LO-WT35-120-277V	4 ft	137 lm/W	35	4795	>80	>60,000	>100,000
BS101LED-ECO-4HT-LO-WT40-120-277V	4 ft	139 lm/W	35	4874	>80	>60,000	>100,000
BS101LED-ECO-4HT-LO-WT50-120-277V	4 ft	144 lm/W	35	5041	>80	>60,000	>100,000
BS101LED-ECO-4HT-HO-WT30-120-277V	4 ft	138 lm/W	55	7594	>80	>60,000	>100,000
BS101LED-ECO-4HT-HO-WT30-120-277V	4 ft	139 lm/W	55	7644	>80	>60,000	>100,000
BS101LED-ECO-4HT-HO-WT40-120-277V	4 ft	140 lm/W	55	7726	>80	>60,000	>100,000
BS101LED-EC0-4HT-H0-WT50-120-277V	4 ft	144 lm/W	55	7919	>80	>60,000	>100,000

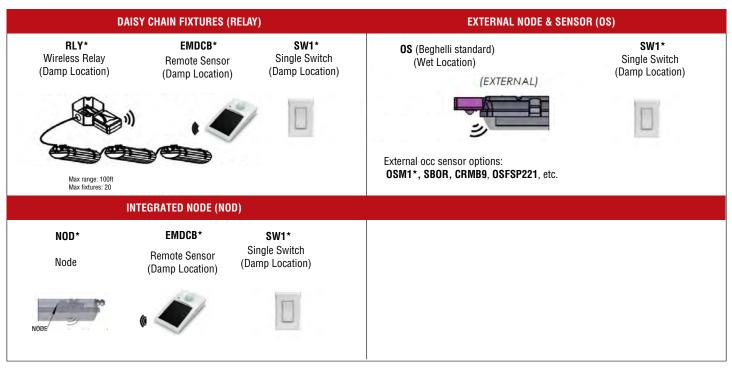
ELECTRICAL RATING

PRODUCT	POWER	AC CURRENT (A) AC VOLTAGE				FREQUENCY (HZ)	DC Voltage	DC Current
	(W)	120 V	277 V	(112)	(V)	(MA)		
BS101LED-ECO-HT-LO	35	0.30	0.13	50/60	45	650		
BS101LED-ECO-HT-HO	55	0.47	0.20	50/60	45	1000		

DIMMER COMPATIBILITY

DIMMER	COMPATABILITY			
2111111211	ON/OFF	DIMMING		
LEVITON - AWRMG-7	YES	YES		
LUTRON - DIVE - DVSTV	YES	YES		
LUTRON - DIVE - DVTV	YES	YES		
WATT STOPPER - DCLV1	YES	YES		

BEGHELLI LIGHTING CONTROL SOLUTIONS



- * Magnum control options also available (RLYM1 relay, MLM1 sensor, SW1M1 switch, NODM1 node and OSM1 sensors)
- **Beghelli offers standard wired and wireless control solutions. Beghelli fixtures are compatible with most control solutions available in the market, consult factory for more details.

WARRANTY: 5 year warranty, see website for full warranty details.

