Type: _			
Project:			

ILLUMINA®











BS101LED ECO

- The ILLUMINA® BS101LED-ECO is an economical, corrosion, flame and vandal resistant wet location luminaire.
- HOUSING: 100% UV stabilized polycarbonate, liquid silicone perimeter gasket with memory retention.
- **DIFFUSER:** The frosted UV stabilized polycarbonate diffuser eliminates glare and provides even light distribution.

LUMENS: LO: 4744 - 5041 lm HO: 7594 - 7919 lm

OPERATING TEMP: HT (AC Only) -40°F to 104°F (-20°C to 40°C) SA (AC & Emergency) 32°F to 104°F (0°C to 40°C)

POWER FACTOR: > 0.95

TOTAL HARMONICS DISTORTION (THD): <20%

WEIGHT: 9 lbs / 4.08 kg



APPLICATION: The ILLUMINA® BS101LED-ECO provides ideal illumination for canopies, warehouses, schools, breezeways and service corridors. It can be installed both indoor & outdoor.

ORDERING INFORMATION

MODEL	LENGTH	OPERATION	OUTPUT	COLOR TEMP	INPUT	MOUNTING	OPTIO	NS	
BS101LED-ECO	4 (ft)	HT (AC only)	LO ²	WT30 (3000K)	120-277V	blank (surface mount	FA4(fully assembled)	NOD ⁷ (integrated node)	
		SA1 (AC & EM)	H0	WT35 (3500K)	347-480V	standard)	FP (fuse protection - 3A)	SP (surge protection - 10KA)	
				WT40 (4000K)		JM ³ (junction mount)	IS ^{5,7} (internal occ sensor)	SS (stainless steel clips)	
				WT50 (5000K)			$OS^{6,7}$ (internal occ sensor)	TPS (tamper proof screws)	
CONTROLS & ACCESSORIES									
1PKxWBS14 ^{8,9} (single pendant kit, white, x=length)				EMDCB ⁷ (wireless motion & lux sensor)			RLY ⁷ (Beghelli lighting control module relay)		
1SPKxWBS148,9(swivel single pendant kit, white, x=length)			ngth)	HHRFSIR ¹⁰ (handheld remote for FSP221)			SW17 (single BT rocker wall switch)		
2PKxW ^{8,9} (double stem pendant mount kit, white)				MLM1 ⁷ (wireless motion and lux sensor)			TPB (tamper proof driver bit)		
2SPKxW ^{8,9} (swivel double stem pendant kit)				PM (pivot mount)			TM22BS14 ⁹ (22" trunnion mount bracket)		
2ACx9 (aircraft cable, x=length)				QMBWBS1412	² (quick mount	bracket)			
2CH48 ⁹ (48" chain hang kit, field cuttable)									

NOTE 1: Emergency pack 120-277V; 10W/1440 lm. NOTE 2: No DLC for LO.

NOTE 3: JM direct j-box mount maintains fixture's IP66 rating

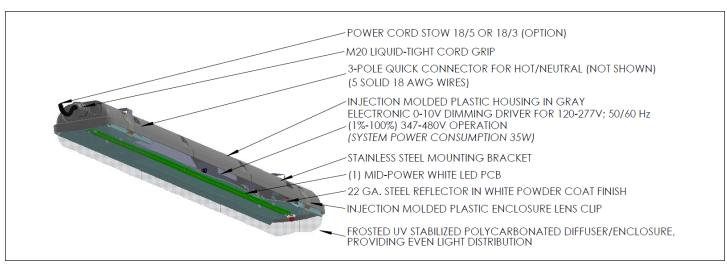
NOTE 4: Includes latches, grommets, etc. installed at the factory for quick installation

NOTE 5: IS is td Beghelli sensor; FSP221, Magnum ISM1 and other sensors also available NOTE 6: OS is std Beghelli sensor (Magnum OSM1, CRMB9, OSFSP221, SBOR and other sensors

also available)

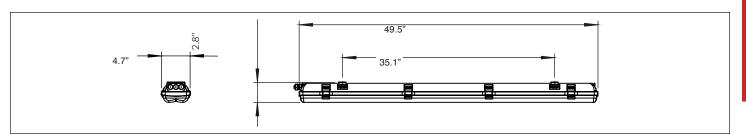
NOTE 7: Beghelli offers wireless and powerless control solutions, contact factory for more details NOTE 8: Standard pendant lengths "x" = 12 (12"), 24 (24") and 48 (48") NOTE 9: Consult factory for non-standard lengths NOTE 10: FSP221 and OSFSP221 require HHRFSIR handheld remote accessory

TECHNICAL INFORMATION

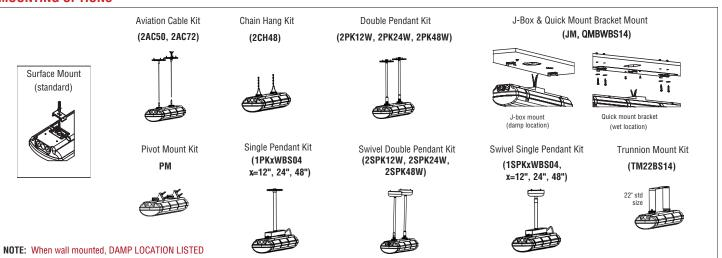




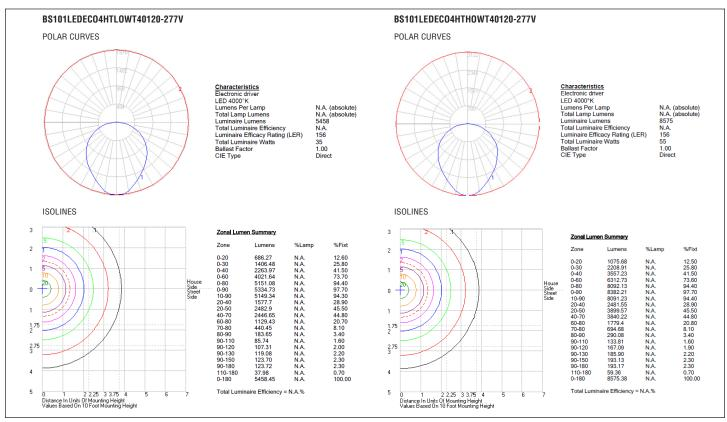
DIMENSIONS



MOUNTING OPTIONS



PHOTOMETRICS



ENERGY CHART

MODEL	LENGTH	EFFICACY	CONSUMPTION Wattage	LUMEN Output	CRI	L70 (HRS) Tested	L70 (HRS) Projected
BS101LED-ECO-4HT-LO-WT30-120-277V	4 ft	136 lm/W	35	4744	>80	>60,000	>100,000
BS101LED-ECO-4HT-LO-WT35-120-277V	4 ft	137 lm/W	35	4795	>80	>60,000	>100,000
BS101LED-ECO-4HT-LO-WT40-120-277V	4 ft	139 lm/W	35	4874	>80	>60,000	>100,000
BS101LED-ECO-4HT-LO-WT50-120-277V	4 ft	144 lm/W	35	5041	>80	>60,000	>100,000
BS101LED-ECO-4HT-HO-WT30-120-277V	4 ft	138 lm/W	55	7594	>80	>60,000	>100,000
BS101LED-ECO-4HT-HO-WT30-120-277V	4 ft	139 lm/W	55	7644	>80	>60,000	>100,000
BS101LED-ECO-4HT-HO-WT40-120-277V	4 ft	140 lm/W	55	7726	>80	>60,000	>100,000
BS101LED-ECO-4HT-HO-WT50-120-277V	4 ft	144 lm/W	55	7919	>80	>60,000	>100,000


ELECTRICAL RATING

PRODUCT	POWER	AC CURF AC VO	RENT (A) Ltage	FREQUENCY (HZ)	DC Voltage	DC Current
	(W)	120 V	277 V	(112)	(V)	(MA)
BS101LED-ECO-HT-LO	35	0.30	0.13	50/60	45	650
BS101LED-ECO-HT-HO	55	0.47	0.20	50/60	45	1000

DIMMER COMPATIBILITY

DIMMER	COMPATABILITY ON/OFF DIMMING			
LEVITON - AWRMG-7	YES	YES		
LUTRON - DIVE - DVSTV	YES	YES		
LUTRON - DIVE - DVTV	YES	YES		
WATT STOPPER - DCLV1	YES	YES		

BEGHELLI LIGHTING CONTROL SOLUTIONS



- $^{\star} \ \ \text{Magnum control options also available (RLYM1 relay, MLM1 sensor, SW1M1 switch, NODM1 node and ISM1 and OSM1 sensors)}$
- **Beghelli offers standard wired and wireless control solutions. Beghelli fixtures are compatible with most control solutions available in the market, consult factory for more details.

WARRANTY: 5 year warranty, see website for full warranty details.

