

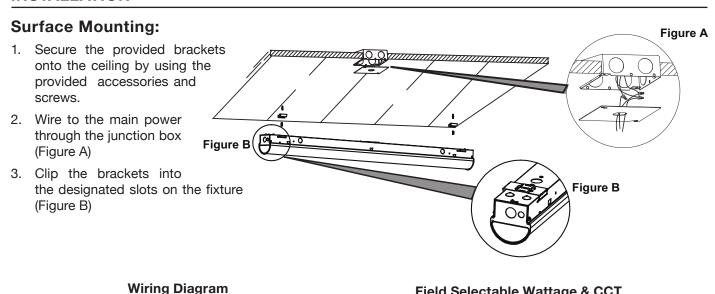
STRIPLED SELECTABLE (SLSEL)

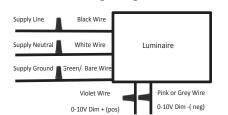
INSTALLATION INSTRUCTIONS IMPORTANT SAFEGUARDS

CAUTION:

- 1. Read all instructions before starting installation.
- 2. This product must be installed in accordance with the applicable installation codes by a qualified electrician familiar with the construction and operation of the product and the hazards involved.
- 3. Disconnect power at circuit breaker of fuse before starting installation.
- 4. To avoid injury, wear gloves during installation.
- 5. To reduce the risk of electrical shock and product damage, do not install this luminaireduring rain or other storms.
- 6. Do not test luminaire using an electric generator before installation.
- Use minimum 90°C Supply Wires.

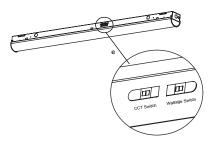
INSTALLATION





For dimming wires, use class 1 wiring methods. Cap dimming wires (separately) if not used.

Field Selectable Wattage & CCT



SAVE THESE INSTRUCTIONS!

This high-quality product has been designed for use with a low voltage 0-10V dimmer. DO NOT USE WITH STANDARD WALL DIMMER